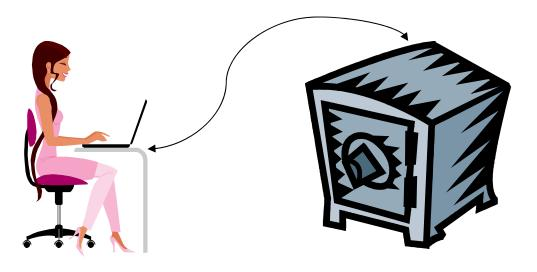
Lender Security Administrator's Access to the USDA LINC Site

Security Administrator Responsibilities

- Manage which lender staff has access to FSA records: 4 levels:
 - Lender Representative
 - Lender Viewer
 - Branch Representative
 - Branch Viewer

FSA Data, safely locked away...



SA Info to be provided to FSA

Lender Name: Employee Name: _____ (If a Backup, state so too) Level-2 eAuth ID: ______ (NOT your password) Best ph #: _______ • FSA Branch #: _____ (You just tell FSA the town your person works in & FSA can easily get the Branch Number.)

USDA United States Department of Agriculture

USDA LINC Home

FSA LINC Home

RBS LINC Home

Clicking on either link will allow the Lender Representative to access GLS

NOTE? New User button and Log On hyper/ link for EDI have been moved to the EDI menu.






This site requires Secure Socket Layer. Therefore, you must use Internet Explorer 4.0 and higher

(Internet Explorer 6.0 and higher recommended.)

Farm Service Agency Rural Housing Service To view the help documentation you must use Adobe Acrobat





Rural Business Service Rural Utilities Service

Unauthorized access to this United States Government Computer System and software is prohibited by Title 18, United States Code 1030. This statute states that: Whoever knowingly, or intentionally accesses a computer without authorization or exceeds authorized access, and by means of such conduct, obtains, alters, damages, destroys, or discloses information or prevents authorized use of (data or a computer owned by or operated for) the Government of the United States shall be punished by a fine under this title or imprisonment for not more than



USDA LINC Home

FSA LINC Home RBS LINC Home RHS LINC Home RUS LINC Home

Help

Site Map

Message Board

Farm Service Agency

Lender Loan Closing/Administration

Application Authorization

Lender Status Report List


Farm Service Agency Online

Hyperlink for Lender Representative to add other lender staff to GLS



Home About eAuthentication Help Contact Us Service Centers

This is a United States Department of Agriculture computer system, which may be accessed and used only for official Government business (or as otherwise permitted by regulation) by authorized personnel. Unauthorized access or use of this computer system may subject violators to criminal, civil, and/or administrative action. All information on this computer system may be intercepted, recorded, read, copied, and disclosed by and to authorized personnel for official purposes, including criminal investigations. Access or use of this computer system by any person, whether authorized or unauthorized, constitutes consent to these terms.







Home About eAuthentication Help Contact Us Service Centers

Quick Links

- What is an account?
- Create an account
- Update your account
- Link a Certificate to your Account

Administrator Links

 Local Registration Authority Login

eAuthentication Login

User ID: patelender

Password:

Change My Password

Reset My Forgotten
Password

Log in using your Level 2 e-Auth ID previously provided to FSA

Lender Security Administrator: "Maintaining users in AASM"



External Lender User List

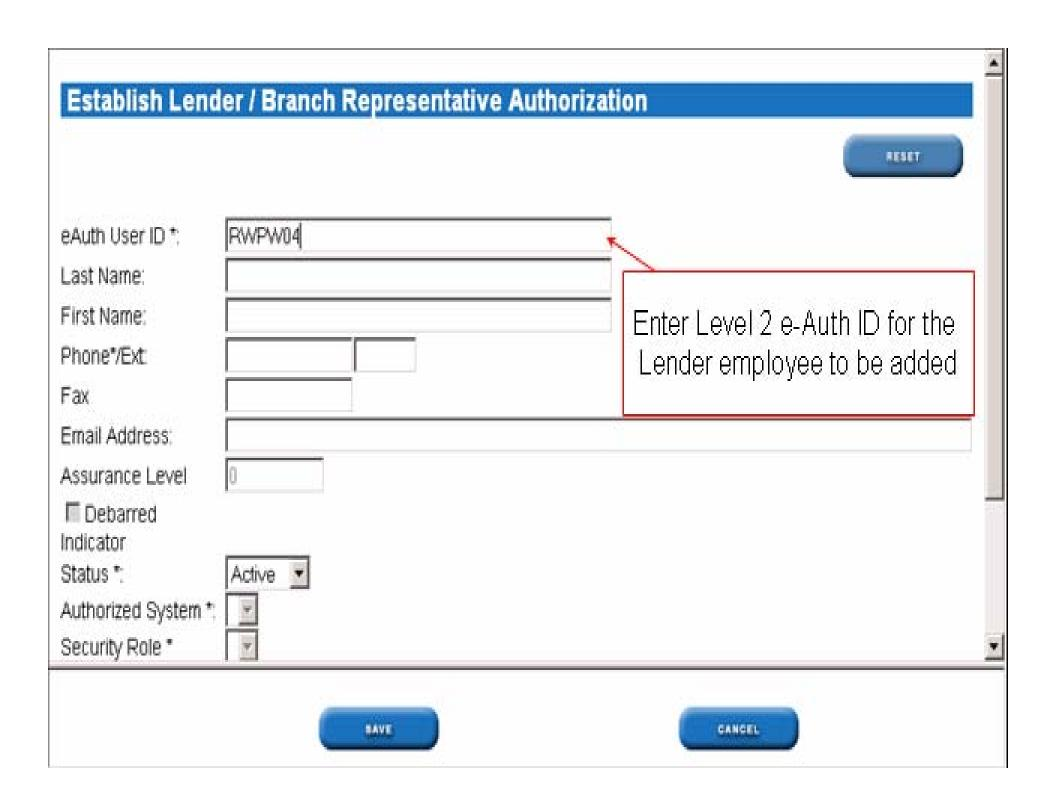
Application Authorization Security Management

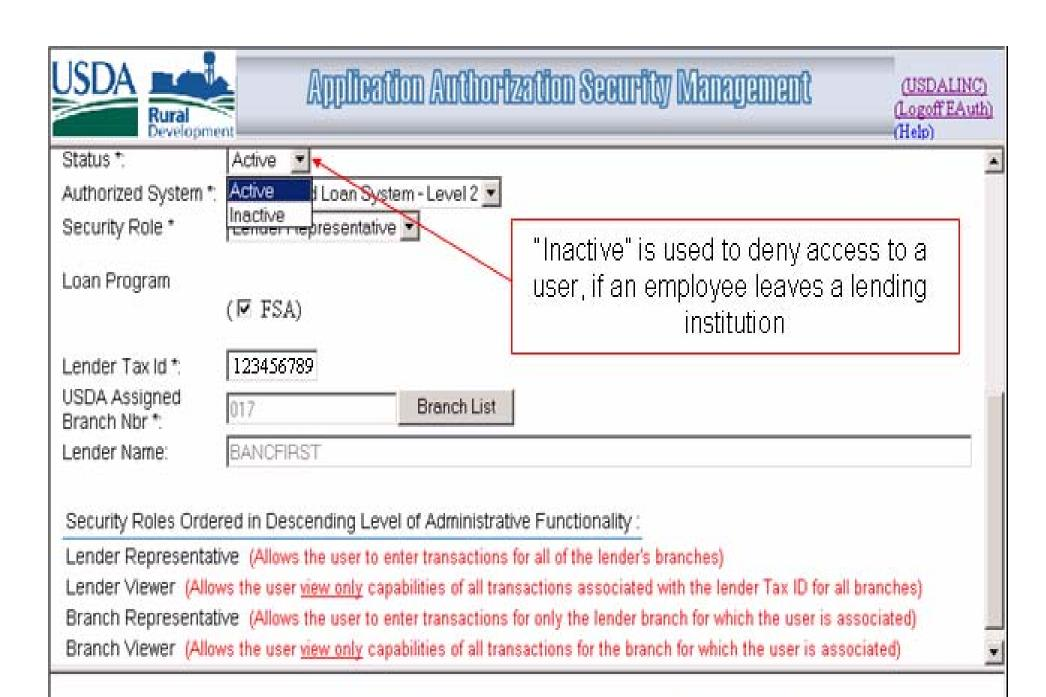
(USDALINC) (Logoff EAuth) (Help)

Maintaining users in AASM

Enter lender tax ID and click the "Add User" button

Lender Tax ID	123456789 USDA Assigned Branch Nbr Brench List					
System Id	Guaranteed Loan System - Level 2 💌					
eAuth User ID	Use * at end of eAuth User ID for wildcard search					
Last Name	Use * at end of Last Name for wildcard search					
First Name	Use * at end of First Name for wildcard search					
Search Refresh Add User Add Admin Action: Maintain						
eAuth User ID	System Last First Role Status Debarred Lender Branch Phone ID Name Name					
	Previous Next					





CANCEL

BAVE

HWP7VU4	
patty	
	For FSA, the Authorized System field must be
@brightok.net	Level 2 e-Auth
2	See next screen for detail on Security Role
	Note: You may add the users Phone and Fax
	Numbers
Active 💌	
Guaranteed Loan System - L	evel 2 💌
Not Assigned Role	
Not Assigned Role	
Lender Representative Br	anch List
Lender Viewer -	
	©brightok.net 2 Active Guaranteed Loan System - L Not Assigned Role Not Assigned Role Branch Representative Branch Viewer



(USDALINC) (Logoff EAuth) (Help)

Developme		(nep)
Status *:	Active •	-
Authorized System *:	Guaranteed Loan System - Level 2 💌	
Security Role *	Lender Representative -	
Loan Program		
	(F FSA)	
Lender Tax ld *:	123456789	
USDA Assigned Branch Nbr *:	017 Branch List	
Lender Name:	BANCFIRST Security Roles	i
	ed in Descending Level of Administrative Functionality:	
	ve (Allows the user to enter transactions for all of the lender's branches)	
	vs the user <u>view only</u> capabilities of all transactions associated with the lender Tax ID for all brains of the second second of the second second of the second second of the second o	800.000.70
	ve (Allows the user to enter transactions for only the lender branch for which the user is assoc as the user view only capabilities of all transactions for the branch for which the user is associated.	Control of the Contro
DI di ICII VIEWEI (Allov	is the user view unity capabilities of all transactions for the branch for which the user is associated	eu) -
	AND	
	BAVE	



(USDALINC) (Logoff EAuth) (Help)

X

Indicator

Status *:

Authorized System *:

Active

Security Role *

Loan Program

Lender Tax Id *: USDA Assigned Branch Nbr *: Lender Name:

Security Roles Orders

🚰 Confirm Submission — Web Page Dialog

I understand I am providing all information included on forms and attachments to the United States Department of Agriculture (USDA) for review and processing.

My statements on any submitted forms and attachments are true, and correct to the best of my knowledge and belief and are made in good faith. I understand that a knowing and willing false statement can be punished by a fine or imprisonment or both. (See Title 18, Section 1001, of the United States Code.)

Are you sure you want to Submit the package?





Lender Representative (Allows the user to enter transactions for all of the lender's branches)

Lender Viewer (Allows the user view only capabilities of all transactions associated with the lender Tax ID for all branches)

Branch Representative (Allows the user to enter transactions for only the lender branch for which the user is associated)

Branch Viewer (Allows the user view only capabilities of all transactions for the branch for which the user is associated)

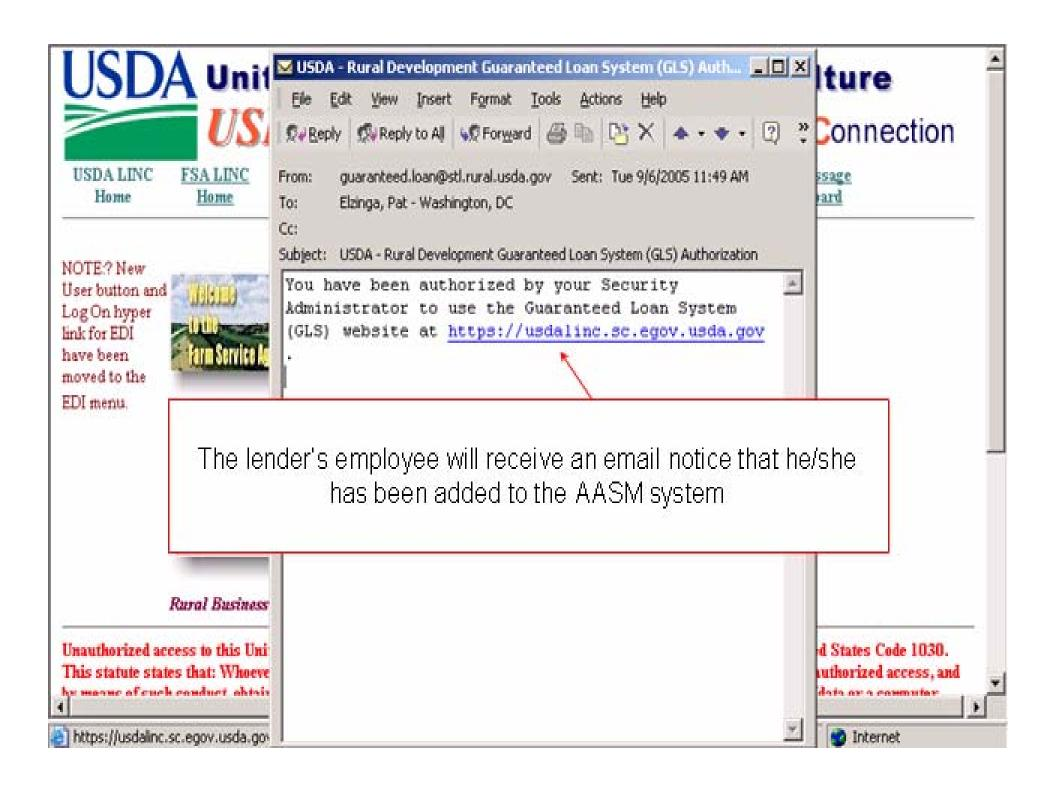
BAVE

CANCEL



(USDALINC) (Logoff EAuth) (Help)

Establish Lender / Branch Representative Authorization RESET RWPW14 eAuth User ID *: X Microsoft Internet Explorer Last Name: First Name: patty User has been successfully saved. Do you wish to add more users? (405)742-Phone*/Ext Fax OK. Cancel Email Address: Assurance Level ■ Debarred Indicator Status *: Active Authorized System *: Guaranteed Loan System - Level 2 💌 Security Role * Branch Representative BAVE CANCEL





(USDALINC) (Logoff EAuth) (Help)

Lender Tax ID	123456789	USDA Assigned Branch Nbr Branch List	150
System Id	Guaranteed Loan	n System - Level 2 💌	
eAuth User ID		Use * at end of eAuth User ID for wildcard search	
Last Name		Use * at end of Last Name for wildcard search	
First Name		Use * at end of First Name for wildcard search	
	Search	Refresh Add User Add Admin	,
Action: Maintai			
Maintair		The "Maintain" function in the Action drop down	-
eAuth User ID	System Last ID Name	box allows change to the Status field (Active vs.	one
MHARRISO	GLSLVL2 Harriso	Inactive) or change in Security Roles	80)726-5617
2000 ENGLISHED PORT			
PATEL ZINGA	CI SI VI 2 elzinna	TRAINITA FERRING BUTTON IN THE	noi690-1709 🚨

Lender's Security Administrator access to the USDA LINC Site (Summary):

- 1. The person designated by the lender as the lender's Security Administrator (SA) must obtain a Level 2 eAuthentication ID.
- 2. Report to your local FSA Service Center the name of the lender's designated SA. Local FSA staff will forward information to the Farm Loan Program Section in the State Office. The State Office will add the designated SA to the Application Authorization Security Management (AASM) system, which gives the SA access to FSA's electronic reporting systems.
- 3. The Lender Security Administrator will receive an email notification after FSA adds him/her to the AASM system. The email includes the USDA LINC website address. (See sample email language below):
 - "You have been authorized as a Security Administrator in Guaranteed Loan System Level 2 (GLSLVL2). Your Guaranteed Loan System Level 2 (GLSLVL2) users should go to the following eAuthentication web site to self-register for level 2 security to obtain an ID and password: www.eAuth.egov.usda.gov.
- 4. Then you can log-on to the Guaranteed Loan System Level 2 (GLSLVL2) web site located at https://usdalinc.sc.egov.usda.gov to delegate access to the Guaranteed Loan System Level 2 (GLSLVL2) for all of your users."

Note: Any user who already has a level 2 eAuthentication account does not need to self-register again. The Security Administrator should delegate access using the existing level 2 eAuthentication ID for other lender users.